

Vision and the Brain

Occipital Lobe

- Primary visual cortex
 - Visual association cortex
 - Analyzing orientation, position, and movement.
 - Initiation of Smooth Pursuit Movements
 - Visual Field Loss

Frontal Lobe

Saccades and Attention



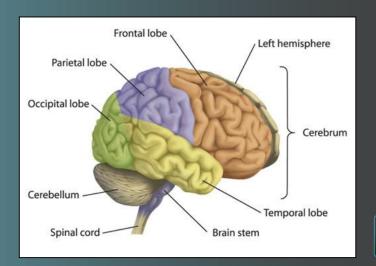
 Combines sensory information associated with the recognition and identification of objects such as people, places, and things.



- Locating objects
- Eye movements
- Drawing/construction of objects
- Neglect
- Movement through space







Definitions

Visual Perception is the ability to interpret, understand, and define incoming visual information.

Form Constancy is the ability to identify objects despite their variation of size, color, shape, position, or texture.

Figure ground Perception is the ability to distinguish foreground from background.

Visual Closure is the ability to accurately identify objects that are partially covered or missing.

Spatial Orientation is the ability to recognize personal position in relation to opposing positions, directions, movement of objects, and environmental locations.

Unilateral Inattention is phenomenon that causes one to experience an inability to orient and respond to contralateral visual information.

Depth Perception is the ability to perceive relative distance in environmental objects.

Visual Memory is the ability to take in a visual stimulus, retain its details, and store for later retrieval.

Visual Motor Integration is accurate and quick communication between the eyes and hands.

Visuocognition is the ability to use visual information to solve problems, make decisions, and complete planning and organizational tasks through mental manipulation.

Executive Functioning is the ability to reason, plan, problem solve, make inferences, and/or evaluate results of actions and decisions.

Memory is taking in new information, holding on to information, and recalling information when needed.

Information Processing is taking environmental stimulation in through the five senses, interpreting it, and responding to it.

Attention/Concentration is staying awake, alert and ready, focusing, and keeping a train of thought.

Focused

Alternating

Divided

Objectives

- 1. Improve understanding of evaluation process for visual perception and cognition for adolescents and adults
- 2. Improve understanding of treatment techniques for visual perception and cognition for adolescents and adults, including bottom-up and top-down approaches, use of technology, and shoebox treatment ideas
- 3. Identify impact of visual perceptual and cognitive barriers on everyday function



Objective One

 Improve understanding of evaluation process for visual perception and cognition for adolescents and adults



Without knowledge of where a deficit is located in the visual hierarchy, it is difficulty to design appropriate evaluation and treatment strategies (Warren, 1993).

Visual Hierarchy (Warren, 1992, 1993)

- Impact of vision at each skill level of this hierarchy influences the overall integration of the visual environment.
- The foundation includes ocularmotor control, visual fields, and visual acuity. These are the basic visual skills required to take in information accurately from our visual world.
- Unilateral inattention is represented in this second level, and this deficit would complicate our ability to properly scan and attend to incoming visual information.
- Decreased visual scanning would present difficulties in pattern recognition, which includes (1) from constancy, (2) figure ground perception, (3) visual closure, (4) visual organization, and (5) spatial orientation. Moreover, the optimal functioning of pattern recognition skills are necessary for our ability to retain visual information, also known as visual memory.
- The highest skill level of this hierarchy is visuocognition, in which we are able to integrate visual perceptual information with other sensory input in order to complete executive functioning tasks, such as planning, problem solving, and decision making.
- Determining the cause of a deficit requires an understanding of how brain injury affects the integration of vision at each skill level and how the skill levels interact to produce visual perception.





Vision Screen

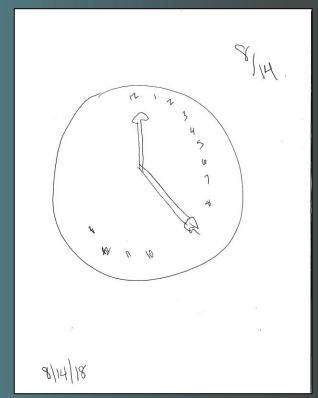
- Visual acuity How clear it is. Screened using Snellen Charts for distance and near.
- Accommodation The automatic adjustment of the eye for seeing at different distances. Screened using near acuity chart (or other reading material) and moving in until blurry.
- **Diplopia** Another name for double vision. Note if this is in one area/quadrant only, or all the time.
- Ocular pursuit The ocular motor skill of following a moving target with the eyes. Observe the client following a moving object such as a pencil eraser with their head still. Note lack of smooth movement, sluggish movement, overshooting or undershooting the target, and complaints of double vision or pain.
- Saccadic eye movement —quick, simultaneous movements of both eyes in the same direction. Ask client to alternate gaze between one object and another rapidly. Observe for undershooting, overshooting, or searching for the target.

- Convergence Coordinated movement of the two eyes so that the image of a single point is formed on corresponding retinal areas. Have the client follow an object (finger, pen, etc.) in toward their nose. Note distance from face when they cannot keep image single. Note if one eye breaks before the other. Approximately 4 inches is normal, however many can converge to the nose (TTN).
- Visual scanning Coordinating eye movement in an organized fashion (efficient search pattern) while actively searching the environment for information (i.e. scanning a store shelf for a specific product, reading).
- Depth perception The ability to determine the relative distance between objects, figures, or landmarks and the observer (i.e. the car in front of you or beside you when driving or parking a vehicle). Screened using the Stereo Fly Test or similar.
- Suppression The neurological phenomenon of the brain's ability to disregard information from one eye; suppression frequently results following prolonged double vision, and is thought a natural adaptation of the brain to try and make sense of the information received from the eyes. Tested through red/green activities such as the Worth 4 Dot Test.

Deficit Area	Clinical Observations	Quick Clinical Screening
Form Constancy	 Difficulty following directions with pictures such as a recipe, building furniture, or learning a new board game. Problems recognizing unfamiliar handwriting or new fonts. Difficulty recognizing people wearing different clothing. Difficulty in mastering the alphabet and numbers 	 Occupational Therapy Adult Perceptual Screening Test (OT-APST) Functional Exercise: Locating various brands and sizes of items on a grocery store shelf Locating utensils and correct size bowls for baking tasks Reading directions to a game when words are in different fonts and colors
Figure Ground Perception	 Unable to sort and match socks while folding laundry Difficulty locating clothing in drawers during ADLs Missing road signs or vehicles when driving Unable to locate toys in a toy box 	 Bells Test Occupational Therapy Adult Perceptual Screening Test (OT-APST) Star Cancellation Test Functional Exercise: Locating correct change during a money management activity Locating puzzle pieces during a jigsaw puzzle activity Locating classroom objects in a pencil box (ie. Glue stick, eraser, blue crayon, paper clip, etc)


Deficit Area	Clinical Observations	Quick Clinical Screening
Visual Closure	 Cannot identify traffic signs that are partially hidden behind a tree or other vehicle Difficulty locating items in the refrigerator that are partially covered 	 Functional Exercise: Completing partially drawn pictures or stencils Identifying 10 common objects in an overlapping array of 30 items
Spatial Orientation	 Letter and number reversals Difficulty with spacing and organization of written school work 	 Occupational Therapy Adult Perceptual Screening Test (OT-APST) Baking Tray Test
Unilateral Inattention	 Applying makeup or shaving only half of the face Walking into furniture, doorways, and other objects Eating food from half of the tray 	 Occupational Therapy Adult Perceptual Screening Test (OT-APST) Clock Drawing Test Line Bisection Test Bells Test Star Cancellation Test Albert's Test Comb and Razor Test Baking Tray Task





Deficit Area	Clinical Observations	Quick Clinical Screening
Depth Perception	 Misjudging distances while pouring liquids Fender bender auto accidents, running stop signs Difficulty with grooming, putting in contacts, placement of makeup Difficulty with catching a ball 	 Titmus Fly Stereotest Randot Stereotest Cover/Uncover Test Functional Exercise: Navigating a therapy gym, hallway, or playground with obstacles Estimating common distances (ie: from person to a fixed distance point, such as a car) Pouring liquids into measuring cups
Visual Memory	 Cannot remember sight words Often transposes common words Gets lost in familiar routes, or newly learned routes Difficulty remembering faces or new people 	 Clock Drawing Test Scenery Picture Memory Test (SPMT) Spot the Difference for Cognitive Decline (SDCD) Functional Exercise: Study a photograph for 30 seconds, and describe the photo and items included Display an array of items or words, remove visual and report as many items as they can remember

Deficit Area	Clinical Observations	Quick Clinical Screening
Visual Motor Integration	 Difficulty with letter formation and handwriting Decreased participation in sports Decreased ability to complete a puzzle or construction of an object with pictorial instructions 	 Occupational Therapy Adult Perceptual Screening Test (OT-APST) Clock Drawing Test Trail Making A and B Functional Exercise: Write name or copy a sentence on paper Copy simple line drawings Scissor along various dotted lines
Visuocognition (Planning and Organizing)	 Difficulty sorting and organizing personal belongings Difficulty sequencing and planning for an activity or game Difficulty making sense of typed or written words, and sequencing a story 	 Trail Making A and B Functional Exercise: Sequence a recipe based on pictorial steps Sequence a grooming task with displayed items (ie: toothpaste, toothbrush, faucet, towel, cup).

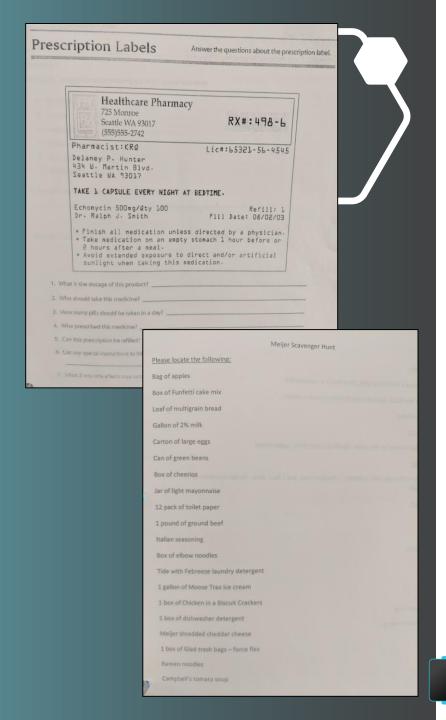


Deficit Area	Clinical Observations	Quick Clinical Screening
Executive Functioning	 Hard to narrow down the key point or main idea of something. Hard to choose the best possible solution to a problem. Hard to come up with more than one way of thinking about something. Hard to see another point of view. Problems evaluating how your plan is going, fixing mistakes, and changing the plan as needed. Making Poor Decisions 	 Logic Puzzles Packing a medication box Problem solving picture cards The Occupational Therapist's Cognitive ADL Workbook Decision making scenarios Meal Planning Scavenger Hunt in community
Memory	 Hard to hold on to even brief instructions or explanations. Difficulty remembering what was said at the beginning of a conversation. Difficulty Storing New Information Hard to recall the main point of a conversation, even if it just occurred. May forget important things learned from experience, causing mistakes to be repeated. 	 Remembering 3/3 items immediately and after 5 minutes Asking about current medications and precautions Asking to recall previous meal





Deficit Area	Clinical Observations	Quick Clinical Screening
Information Processing	 Thinking Speed and Response Times are Slower. It takes longer to understand sensory information and make sense of what is going on in a situation. There may be a long pause before the person responds with words or behavior. Processes only Fragments of Information. Parts of information heard or seen may be missed. 	 Trailmaking A Complete a following directions task Timed cancellation task Game of speed
Attention	 Hard to Stay Alert Hard to Focus Attention. Easily distracted by noises and things around you. Distracted by personal thoughts, feelings, and worries. Lose "Train of Thought:" Difficulty alternating attention between tasks and losing their place Difficulty with attending to more than one thing at a time 	 Trailmaking A and B Basic meal prep activity Grocery shopping exercise Cancellation task Reading medication labels



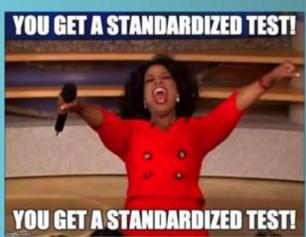
Common Standardized Assessments

- Baking Tray Test
- Clock Drawing Test
- Comb and Razor Test
- Line Bisection Test
- Trail Making A and B
- Bell's Test
- Motor Free Visual Perception Test (MVPT-3)
 - Subtests for Visual Discrimination, Visual Figure Ground, Visual Memory, Visual Closure, and Visual Spatial.
- Test of Visual Perceptual Skills (TVPS-4)
 - Subtests for Visual Discrimination, Visual Memory, Visual-Spatial Relationships, Visual Form-Constancy, Visual Sequential-Memory, Visual Closure, and Visual Figure-Ground
- Developmental Test of Visual Perception Adolescent and Adult (DTVP-A) (DTVP-2)
 - Visual Motor Search, Visual Motor Speed, Copying, Figure Ground Perception, Visual Closure, and Form Constancy.
- The Occupational Therapy Adult Perceptual Screening Test (OT-APST)
 - Screens for agnosia, unilateral neglect, body scheme, constructional skills, acalculia, and apraxia scales.
- Rivermead Perceptual Assessment Battery (RPAB)
 - 16 Performance tests in areas of form constancy, color constancy, sequencing, object completion, figure-ground perception, body image, inattention, spatial awareness
- Loewenstein Occupational Therapy Cognitive Assessment (LOTCA)
 - 26 subtests in six areas including orientation, visual perception, spatial perception, praxis, visuomotor organization, and thinking operations.



Common Standardized Assessments

- Test of Memory and Learning (TOMAL-2)
 - Abstract Visual, Sequential, Linguistic, Numeric, Memory for Location, Object Recall, Facial Memory, etc.
- Weekly Calendar Planning Activity (WCPA)
- Behavioral Assessment of Dysexecutive Syndrome (BADS)
 - Rule Shift Card Test, Key Search, Temporal Judgement, Zoo map, Modified 6 Element, Action Program
- Test of Everyday Attention (TEA)
 - Map Search, Elevator Counting, Visual Elevator, Telephone Search, Lottery
- Executive Function Performance Test (EFPT)
 - Oatmeal preparation, Telephone, Taking Medication, Paying Bills
- Symbol Digit Modalities Test (SDMT)
 - Verbal and Visual feedback

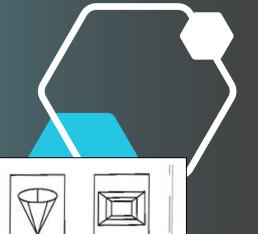


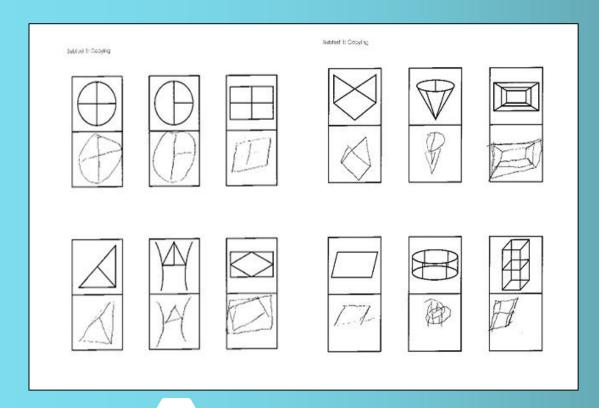







DTVP-A Copying Pre and Post Test








Objective Two

 Improve understanding of treatment techniques for visual perception and cognition for adolescents and adults, including bottom-up and top-down approaches, use of technology, and shoe-box treatment ideas







Remediation Approach

- The remedial or developmental approach is typically initiated based on the premise that the brain can acquire or reacquire function through environmental stimulation.
- Reacquisition of skills should follow the original path of development.
 - In Piaget's model of cognitive development, the lower level performance components are acquired prior to more advanced cognitive skills.
 - Treatment activities should place initial emphasis on foundational skills, regardless of the individual's level of functioning, in order to ensure that the foundation is solid prior to advancing to higher level cognitive skills.
- Choosing activities that have multiple levels of difficulty, the ability to alter speed requirements, and offer the opportunity to adjust levels of attention complexity are important to consider for grading activities up or down to foster meeting the client's goals while considering his or her just right challenge.








Cognitive Loading Examples

- Active listening for recall of information
 - Music
 - Podcasts
 - News stories
 - How-to videos on Youtube
- Simplistic question and answer or categorical naming
 - Trivia Cards or Applications
 - o Fitz It
 - Joe Name It
 - Respond Cards
- Alternating between multiple tasks
 - Following a sequential key
 - Self-timing transitions or following alarms
 - Self-structure or Structure the therapy hour activity



Activity	Examples	Deficit Area
Card Games	Mattel BLINK Set/ Set Jr Nertz/Peanuts/Dutch Blitz Spot It! Carl's Cards Fast Flip! Uno Mattel Skip-Bo Swish TM On the Line/ On the Dot TM Fluxx	Form Constancy Figure Ground Perception Visual Closure Visual Organization Spatial Orientation Unilateral Inattention/ Neglect Depth Perception Executive Functioning Information Processing Speed Memory Attention
Board Games	Qwirkle TM Q-Bitz TM IQ Twist TM I Trax TM Acuity Aztack TM Gravity Maze TM NMBR9 Avalanche Fruit Stand Wonky TM Connect 4® Guess Who® Kerplunk TM Sequence/ Sequence Jr® Eye Found It® Cribbage Pandemic TM Ticket to Ride	Form Constancy Figure Ground Perception Visual Closure Visual Organization Spatial Orientation Unilateral Inattention/ Neglect Depth Perception Executive Functioning Information Processing Speed Memory Attention



Activity	Examples	Deficit Areas
Yard Games	Ladder Ball Bean Bag Toss Washers Can Jam® Horse Shoes Yard Darts Putt Putt Golf Archery Catch Table Tennis Hopscotch	Form Constancy Figure Ground Perception Visual Closure Visual Organization Spatial Orientation Unilateral Inattention/ Neglect Depth Perception Executive Functioning Information Processing Speed Memory Attention
Tabletop/Shoebox Activities	Pixy Cubes TM Labarynth Find It® Beading Color/Paint By Number, Mandala Sand Art Tanagrams Knitting/ Crocheting Cross Stitch Where's Waldo®/ Eye Spy Books Bingo Tactile Kinesthetic Pegboard Sewing Wordsearch, crossword puzzles Sudoku, Colorku	Form Constancy Figure Ground Perception Visual Closure Visual Organization Spatial Orientation Unilateral Inattention/ Neglect Depth Perception Executive Functioning Information Processing Speed Memory Attention



Activity	Examples	Deficit Areas
Tablet Exercises	Subway Surfers© Cooking Fever© Candy Crush© Bejewled© Temple Run©/ Minion Rush© Look Again!© Fruit Ninja® Glowburst© Minecraft© Find It - Match It© Vision Tap© Tap the Frog© iSays© Monster Hunt© Cut the Rope™ Flow Free© Unblock Me©	Form Constancy Figure Ground Perception Visual Closure Visual Organization Spatial Orientation Unilateral Inattention/ Neglect Depth Perception Executive Functioning Information Processing Speed Memory Attention
Gaming Systems	Nintendo Wii TM Big Brain Academy – Wii Degree Wii Sports TM Guitar Hero® Wii Play TM Wii Fit TM Band Hero® X Box Kinect/ 360® Fruit Ninja TM Dance Dance Revolution TM Deca Sports Freedom TM Kinect Sports®	Form Constancy Figure Ground Perception Visual Closure Visual Organization Spatial Orientation Unilateral Inattention/ Neglect Depth Perception Executive Functioning Information Processing Speed Memory Attention



Activity	Examples	Deficit Areas
Functional Therapy	Structure the Therapy Hour	Form Constancy
Activities	Geocaching	Figure Ground
	Scavenger Hunts	Perception
	Meal Planning and Preparation	Visual Closure
	Medication packing/pictographs	Visual Organization
	Active Passenger	Spatial Orientation
	Shopping	Unilateral Inattention/
	Work simulation	Neglect
	Using public transportation	Depth Perception
	systems	Executive Functioning
	Applying make-up, putting in	Information Processing
	contacts	Speed
	Shaving	Memory
	Laundry sorting/folding	Attention
	Home management activities	

MSU Museum Scavenger Hunt

Animal in the following habitats:

- 1. Tundra: ______
- Desert: _____

 Tropical Rainforest:

Two Types of Dinosaurs:

1. 2.

What is another name for the time period "Pleistocene Epoch" in the Hall of Evolution?

Where can you find the Eastern Garter Snake?

Name three types of owls found in the exhibits:

- 1. _____

Find Lucy the skeleton. Where is she from?

Where are the elephant skeletons from? ___

Find a Pinata in the Hall of World Cultures. What culture



Structure the Therapy Hour

Activities with a *** must be done in the first 30 minutes

Activities with a %%% must be done in the last 30 minutes

Highlight all scores

$\ensuremath{^{***}}$ Look up the weather for the upcoming week and write down below:		

%%% Organize deck of cards by Suit in numerical order (Ace is high). Place suits in the following order on the table: Hearts, Spades, Diamonds, Clubs. Record how long this took here:

Call an auto service for price of standard oil change, write down here ______.

Locate Jayde Kennedy's office between 2:55 and 3:10

*** Set an alarm for 3:15 pm on your phone

Participate in 3 rounds of Swipe Arrow iPad activity. Record the scores here: _____

*** Create a to-do list of at least 5 things you would like to accomplish over the next week

%%% Identify the cost of Doritos in the vending machine between 2:45 and 2:50. Write down the code for purchasing this item here: ______

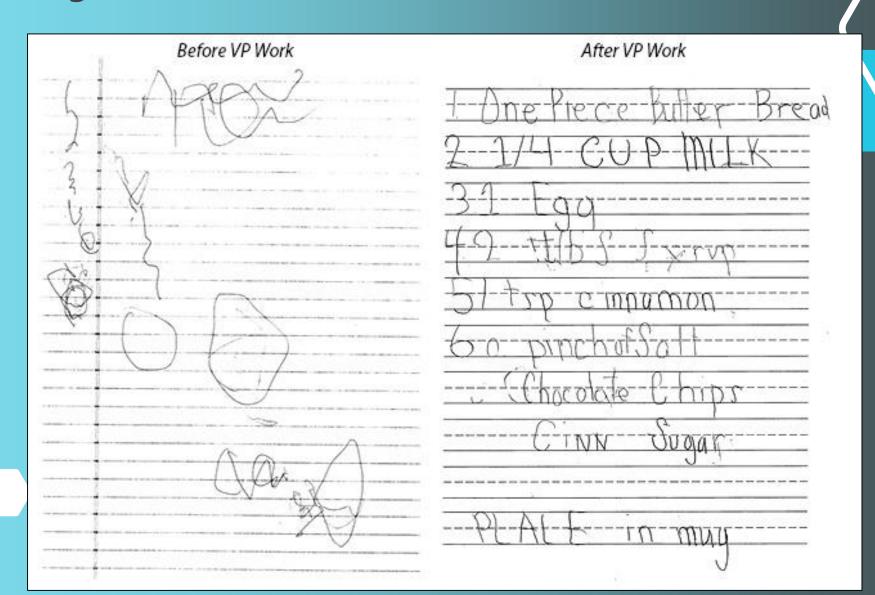
Complete two rounds of Color Line Crusher on the iPad and record scores here: ______.

Alphabetize the Origami Telephone Directory by first name. Highlight names with 5+ letters.

*** Complete two easy levels of IQ-Twist and write down the amount of time this takes you here:



Handwriting before and after



Compensatory Approach

- Compensation is a treatment approach that aims to maximize existing visual function by providing strategies to enhance the patient's ability to assimilate visual information efficiently.
- A compensatory approach should also place emphasis on understanding underlying difficulties in visual perception in order to learn when to initiate the use of strategies to overcome limitations.
- Rather than focusing on one task specific skill, the client should gain the ability to use the learned strategies in various situations.
- Warren supports the use of practicing strategies for visual perceptual deficits within context to ensure carryover of application to ADLs.



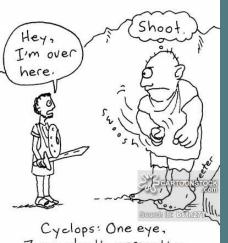
Compensatory Approach

- Pattern Recognition
 - Reducing overlapping objects
 - Changing spatial arrangements into categorized or linear arrays
 - Slowing down processing times
 - Forming proper scanning patterns
 - Multi-sensory techniques

- Unilateral Inattention
 - Prisms
 - Attention training
 - Scrolling text
 - Audiovisual stimulation
 - Video feedback training
 - Learn new scanning patterns
 - Lighthouse scanning

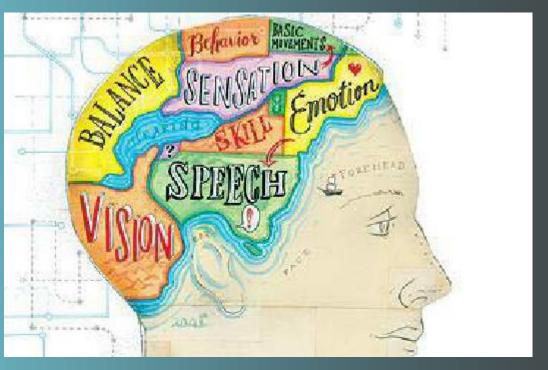
- Depth Perception
 - Monocular Cues
 - Shadowing
 - Lines of parallax
 - Superimposition
 - Prisms

- Cognition
 - Reduce stimulation
 - Rest breaks
 - Slowing down
 - Repetition!
 - Multi-sensory techniques
 - Verbalization
 - Chunking/grouping
 - Association
 - "W" Questions
 - Pro and con lists
 - STOP strategy
 - Double checking
 - Pre-planning



Objective Three

• Identify impact of visual perceptual and cognitive barriers on everyday function



Basic Activities of Daily Living

- Putting makeup on or shaving only one half of the face
- Difficulty locating shampoo amongst several toiletries
- Trouble locating clothing in a drawer
- Difficulty sequencing shower and dressing routine
- Unsafe transfers (depth perception or executive functions)
- Difficulty remembering a change to morning routine
 - For example, donning an AFO
- Difficulty resuming routine if interrupted









Functional Ambulation and Transfers

- Navigating curbs and uneven surfaces in the community
- Vehicle transfers
- Navigating stairs
- Colliding with walls and furniture
- Tripping over rugs and items on the floor
- Determining safe distance for transfers or sitting







Financial Management

- Difficulty locating account number on a bill
- Trouble remembering to pay bills
- Unable to follow columns while balancing a checkbook or while online banking
- Cannot recognize different coins
- Counting cash incorrectly for making payment or change
- Not able to follow a budget









Health Management

- Trouble remembering medical appointments and arriving on time
- Remembering to take medications or if they have been taken
- Difficulty accurately packing a medication box
- Cannot accurately read medication labels
- Trouble remembering information from medical appointments
- Missing prescription refills
- Difficulty remembering health information
 - Diagnoses
 - Precautions
 - Allergies
 - Specialists
 - Insurance information
- Cannot organize appointments and billing information
- Trouble identifying medications and the various forms and changes
- Trouble making decisions in health related emergencies





Shopping

- Trouble locating items in the store
- Bumping into displays while shopping
- Gets overstimulated in public
- Cannot remember where vehicle is parked
- Backtracking in the store due to poor organization and planning
- Unable to locate stores in the mall
- Overspending in the store
- Impulsively buying unneeded items
- Only attending to one side of aisle









Meal Planning and Preparation

- Difficulty pouring liquid ingredients
- Unable to identify appropriate utensils for use
- Cannot identify an appropriate weekly meal plan and grocery list
- Unsafe with heat surfaces and sharps especially when in the field of visual inattention
- Inability to sequence a recipe
- Forgetting to turn the stove or oven off
- Overcooking and burning food
- Not utilizing full baking sheet when making cookies









Home Management

- Cannot sort laundry
- Hitting walls and furniture while vacuuming
- Poor lines in the lawn while mowing
- Poor home organization
- Forgetting to take out the trash
- Difficulty staying on task
- Unsanitary sequencing while cleaning



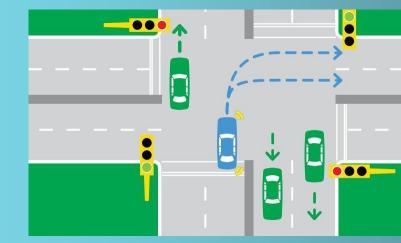
I suffer from ADCD Attention Deficit Cleaning
Disorder. Start cleaning in
one room, put things away, get
distracted cleaning something
else in another room. Ending up
with more work which takes
twice as long.





Community Integration

- Unable to identify road signs and pavement markings
- Stopping too soon or too late at intersections
- Unable to plan complex intersections
- Difficulty managing a bus route
- Requires assistance to schedule rides with transportation service
- Difficulty attending to navigation system while driving
- Only scanning one side of the environment and missing signs on the left side
- Poor lane management and speed control









Communication Management/Accessing Resources

- Difficulty scanning for information on phone book pages or websites
- Unable to identify appropriate search terms to locate information
- Cannot remember contact information for personal needs
- Unable to attend to a phone conversation and take notes
- Difficulty sequencing apps on your phone
- Decreased ability to identify the most appropriate professional to contact for person needs








Vocation and School

- Difficulty with alternating between projects, phone calls, e-mails, etc.
- Difficulty learning a new job task or role
- Unable to scan for and identify jobsite hazards
- Increased headaches from visual stimulation and lighting
- Difficulty reading small print text
- Cannot maintain organization of work space or school supplies/homework
- Decreased developmental progression of visual perceptual and cognitive processes impacting school performance
- Increased visual strain with screen time requirements
- Decreased ability to sequence and prioritize tasks
- Unable to multitask and retain information from meetings or conference calls








References

- 1. Berryhill ME, Fendrich R, & Olson, IR. Impaired Distance Perception and Size Constancy Following Bilateral Occipitoparietal Damage. Exp Brain Res. 2009;194(3):381–393. Doi:10.1007/s00221-009-1707-7
- 2. American Occupational Therapy Association. Occupational Therapy Practice Framework: Domain and Process. 3rd ed. 2014
- 3. Warren M. A hierarchical model for evaluation and treatment of visual perceptual dysfunction in adult acquired brain injury, part 1. Am J Occup Ther. 1993;47(1):42-54. doi:10.5014/ajot.47.1.42
- 4. Brown T, Elliott S, Bourne R, et al. The discriminative validity of three visual perception tests. N Z J Occup Ther. 2011;58(2):14-22. Accessed May 8, 2018.
- 5. Brown T, Elliot S, Bourne R, et al. The convergent validity of the developmental test of visual perception-adolescent and adult, motor-free visual perception test-third edition and test of visual perception skills (non-motor)-third edition when used with adult, motor-free visual perception test-third edition and test of visual perception skills (non-motor)-third edition when used with adult, motor-free visual perception test-third edition and test of visual perception skills (non-motor)-third edition when used with adult, motor-free visual perception test-third edition and test of visual perception skills (non-motor)-third edition when used with adult, motor-free visual perception test-third edition and test of visual perception skills (non-motor)-third edition when used with adult, motor-free visual perception test-third edition and test of visual perception skills (non-motor)-third edition when used with adult in the convergence of the conver
- 6. Jung H, Woo Y, Kang J, Choi Y, Kim K. Visual perception of ADHD children with sensory processing disorder. *Psychiatry Investig*. 2014;11(2): 119-123. doi:10.4306/pi.2014.11.2.119
- 7. Cooke DM, McKenna K, Flemming, J. Development of a standardized occupational therapy screening tool for visual perception in adults. Scand J Occup Ther. 2005;12(2):59-71. doi:10.1080/11038120410020683-
- 8. Geldof C, Wassenaer AV, Kieviet JD, Kok J, Oosterlaan J. Visual perception and visual-motor integration in very preterm and/or very low birth weight children: a meta-analysis. Res Dev Disabil. 2012;33(2):726-736. doi: 10.1016/j.ridd.2011.08.02
- 9. Menon-Nair A, Korner-Bitensky N, Ogourtsova T. Occupational therapists' identification, assessment, and treatment of unilateral spatial neglect during stroke rehabilitation in Canada. Stroke. 2007;38(9):2556-2562. doi:10.1161/STROKEAHA.107.484857
- 10. Pieker I, David N, Schneider TR, Nolte G, Schottle D, Engel AK. Perceptual integration deficits in autism spectrum disorders are associated with reduced interhemispheric gamma-band coherence. J Neurosci. 2015; 35(50): 16352-16361. doi:10.1523/jneurosci.144.15.2015
- 11, Poole JL, Nakamoto T, McNulty T, et al. Dexterity, visual perception, and activities of daily living in persons with multiple sclerosis. Occup Ther Health Care, 2010;24(2):159-70. doi:10.3109/07380571003681202
- 12. Ego A, Lidzba K, Brovedani P, et al. Visual-perceptual impairment in children with cerebral palsy: a systematic review. Dev Med Child Neurol. 2015; 57(2):46-51. doi:10.1111/dmcn.12687
- 13. Cho M, Kim D, Yang Y. Effects of visual perceptual intervention on visual-motor integration and activities of daily living performance of children with cerebral palsy. J Phys Ther Sci. 2015;27(2):411-413. doi:10.1589/jpts.27.411
- 14. Auld M, Boyd R, Moseley G, Johnston L. Seeing the gaps: a systematic review of visual perception tools for children with hemiplegia. Disabil Rehabil. 2003;33(19):1854-1865. doi:10.3109/19638288.549896
- 15. Vasileva, N. Dynamics of the complex forms of visual perception in children of pre-school age (a neuropsychological analysis). J. Spec Educ Rehabil. 2015;16(3-4):52-70. doi:10.1515/JSER-2015-0011
- 16. Reynolds CR, Pearson NA, Voress JK. Developmental Test of Visual Perception Adolescent and Adult Examiners Manual. Austin, TX: pro-ed; 2002.
- 17. Richmond J, Holland K. Correlating the developmental test of visual perception-2 (DTVP-2) and the test of visual perceptual skills revised (TVPS-R) as assessment tools for learners with learning difficulties. S Afr J Occup Ther. 2011;41(1): 33-37. Accessed April 13: 33-37.
- 18. Zoltan B. Vision, Perception, and Cognition . 4th ed. Thorofare, NJ: SLACK Incorporated; 2007.
- 19. Brown GT, Gaboury I. The Measurement Properties and Factor Structure of the Test of Visual-Perceptual Skills-Revised: Implication for Occupational Therapy Assessment and Practice. Am J Occup Ther. 2006;60(2): 182-193. doi:10.5014/ajot.60.2.182
- 20. Cote CA. Levels of processing in visual perception tasks. Am J Occup Ther. 2011;18(3). Accessed May 10, 2018.
- 21. Feder K, Majnemer A. Handwriting development, competency, and intervention. Dev Med Child Neurol. 2007;49(4):312-317. doi:10.1111/j.1469-8749.2007.00312.x
- 22. Possin K. Visual spatial cognition in neurodegenerative disease. *Neurocase*. 2010;16(6): 466-487. doi:10.1080/13554791003730600
- 23. Blake R, Rizzó M, McEnvoy S. Aging and perception of visual form from temporal structure. Psychol Aging. 2008:23(1), 181-189. doi:10:10.1037/0882-7974.23.1.181
- 24. Uhlhaas P, Pantel J, Lanfermann H, et al. Visual Perceptual Organization Deficits in Alzheimer's Dementia. Dement Geriatr Cog Dis. 2008; 25: 465-475. doi:10.1159/0000125671



References Continued

- 25. Wagemans J, Elder J, Kubovy M, et al. A century of Gestalt psychology in visual perception: I. Perceptual grouping and figure-ground organization. Psychol Bull. 2012;138(6):1172-1217. doi:10.1037/a0029333
- 26. Torfs K, Vancleef K, Lafosse C, Wagemans J, De-Wit L. The Leuven perceptual organization screening test (L-POST), an online test to assess mid-level visual perception. Beh Res Methods. 2014;46: 472-487. doi:10.3758/s13428-013-0382-
- 27. Duquette J. Spatial orientation in adolescents with visual impairment: related factors and avenues for assessment. Institut Nazareth et Louis-Braille. 2012. Accessed April 11, 2018.
- 28. Padula, W., Munitz, R., & Magrun, M. Neuro-Visual Processing Rehabilitation: An Interdisciplinary Approach. Santa Ana, CA: Optometric Extension Program Foundation, Inc; 2012
- 29. Ancona C, Stoppani M, Odazio V, La Spina C, Corradetti G, Bandello F. Stereo tests as a screening tool for strabismus: Which is the best choice?. Clin ophthal. 2014; (8): 2221-2227. doi:10.2147/OPTH.S67488.
- 30. Christy K, Huffine N, Hannah T, DeLeion M. Outcomes after cognitive perceptual motor retraining (CPM) of patients with acquired brain injury (abi). Open J Occup Ther. 2016; 4(1). doi:10.15453/2168-6408.1076
- 31. Westfall T, Moore K, Bernardo de Leon M, Kulkarni M, Cook E. Cognitive perceptual motor retraining: remediation of deficits following brain injury. The J Coq Rehabil. 2005;5-11. Accessed April 11, 2018.
- 32. Deutsch J, Borbely M, Filler J, Huhn K, Guarrera-Bowlby P. Use of a low-cost, commercially available gaming console (Wii) for rehabilitation of an adolescent with cerebral palsy. Phys Ther. 2008;88(10), 1196-1207. doi:10.2522/ptj.2008006
- 33. Chen M, Tsai H, Wang C, Wuang, Y. The effectiveness of racket-sport intervention on visual perception and executive functions in children with mild intellectual disabilities and borderline intellectual disabilities. Neuropsycho Dis Treat. 2015, 11, 2287-2297, doi:209.133.111.226
- 34. Berger S, Kaldenberg J, Selmane R, Carlo S. Effectiveness of interventions to address visual and visual-perceptual impairments to improve occupational performance in adults with traumatic brain injury: a systematic review. Am J Occup Ther. 2016; 70(3), 1-15. doi:10.5014/ajot.2016.020875
- 35. Lee Y, Lee C, Hwang B. Effects of computer-aided cognitive rehabilitation training and balance exercise on cognitive and visual perception ability of the elderly. J Phys Ther Sci. 2012;24(9), 885-887. Accessed April 11, 2018.
- 36. Jo K, Yu J, Jung J. Effects of virtual reality-based rehabilitation on upper extremity function and visual perception in stroke patients: a randomized clinical trial. J Phys Ther Sci. 2012;14(11):1205-1208. Accessed September 7, 2018.
- 37. Prifitis K, Passarini L, Pilosia C, Meneghello F, Pitteri M. Visual scanning training, limb activation treatment, and prism adaptation for rehabilitation left neglect: who is the winner? Front Hum Neurosci. 2013; 360 (7), 1-12. doi:10.3389/fnhum.2013.00360
- 38. Toglia J. Visual perception of objects: An approach to assessment and intervention. Am J Occup Ther 1989;43(9), 587-595. doi:10.5014/ajot.43.9.587
- 39. Chan DYW, Man DWK. Unilateral neglect in stroke. *Top Geriatr Rehabil*. 2013;29(2):136-134. doi:10.1097/TGR.0b013e31827ea7c9
- 40. Tham K, Ginsburg E, Fisher A, Tegner R. Training to improve awareness of disabilities in clients with unilateral neglect. Am J Occup Ther. 2001;55(1), 46-54. doi:10.5014/ajot.55.1.46
- 41. Fox R. A rationale for the use of prisms in the vision therapy room. J Behav Opt. 2011,22(5), 126-129. Accessed April 11, 2018.
- 42. Kortte KB, Hillis AE. Recent trends in rehabilitation interventions for visual neglect and anosognosia for hemiplegia following right hemisphere stroke. Future Nervol. 2011; 6(1), 33-43. doi:10.2217/fnl.10.79
- 43. Wilcox D, Chronister C, Savage M. Methods for prism placement for hemianopic visual field loss in adults with low vision. J Vis Impair Blind. 2016;110(4), 276. Accessed April 11, 2018.
- / 44. Quintana L. Optimizing vision, visual perception, and praxis abilities. In M. V. Radomski and C. Trombly Latham (Eds.), Occupational Therapy for Physical Dysfunction (6th ed.) (728-747). Location: Baltimore, MD and Philadelphia, PA;2008
- 45. Swan, L. Unilateral Spatial Neglect. *Phys Ther*. 2001; 81(9), 1572-1580. Accessed April 11, 2018.
- 46. Butter CM, Kirsch N. Combined and separate effects of eye patching and visual stimulation on unilateral neglect following stroke. Arch Phys Med Rehabil. 1992; 73(12): 1133-1139. Accessed September 7, 2018.
- 47. Walker R, Young AW, Lincoln NB. Eye patching and the rehabilitation of visual neglect. Neuropsycho Rehabil. 1996;6(3): 219-231. doi:10.1080/713755508
- 48. Houston KE, Barrett AM. Patching for diplopia contraindicated in patients with brain injury? Optom Vis Sci. 2017; 94(1), 120. doi:10.1097/OPX.00000000000000976



References Continued

- 49. Tinelli F, Cioni G, Purpura G. Development and implementation of a new telerehabilitation system for audiovisual stimulation training in hemianopia. Front Neurol. 2017;8(621), 1-10. doi:10.3389/fneur.2017.00621
- 50. Frassinetti F, Bolognini N, Bottari D, Bonora A, Ladavas E. Audiovisual integration in patients with visual deficit. J Cogn Neurosci. 2005; 17(9), 1442-1452. doi:10.1162/0898929054985446
- 51. Makovski T. The open-object illusion: Size perception is greatly influenced by object boundaries. Atten Percept Psychophys. 2017; 79, 1282-1289. doi:10.3758/s13414-017-1326-5
- 52. Kalloniatis M, Luu C. The Perception of Depth. 2005 May 1 [Updated 2007 Jun 6]. In: Kolb H, Fernandez E, Nelson R, editors. Webvision: The Organization of the Retina and Visual System [Internet]. Salt Lake City (UT) Accessed July 26, 2018.
- 53. Gillen G. Cognitive and perceptual rehabilitation: optimizing function. St. Louis, MO.: Mosby/ELSEVIER; 2009.
- 54. Appelros P, Karlsson GM, Thorwalls A, Tham K, Nydevik I. Unilateral neglect: further validation of the baking tray task. J Rehabil Med. 2004;36(6):258-261. Retrieved September 7, 2018. doi:10.1080/16501970410029852
- 55. Bailey M, Riddoch J, Crome P. Test-retest stability of three tests for unilateral visual neglect in patients with stroke: Star Cancellation, Line Bisection, and Baking Tray Task. Neurospychol Rehabil, 2004; 14(4), 403-419. doi:10.1080/09602010343000282
- 56. Allen D, Thaler N, Ringdahl EN, Mayfield J. Comprehensive trail making test performance in children and adolescents with traumatic brain injury. Psychol Assess. 2011; (24): 556-564. doi:10.1037/a0026263
- 57. Desrosiers G, Kavanagh D. Cognitive assessment in closed head injury: stability, validity, and parallel forms for two neuropsychological measures of recovery. Int J Clin Neuorpsychol. 1987; 9(4), 162-173. Retrieved July 26, 2018.
- 59. Gauthier L, Dehaut F, Joanette Y. The Bells Test: a quantitative and qualitative test for visual neglect. Int J Clin Neuropsychol, 1989;(11), 49-54. Retrieved July 26, 2018.
- 60. Ferber S, Karnath HO. How to assess spatial neglect—Line Bisection or Cancellation Tests? J Clin Expl Neuropsychol, 2001;(23), 599-607. doi:10.1076/jcen.23.5.599.1243
- 61. Brown TG, Rodger S, Davis A. Motor-Free Visual Perception Test Revised: An overview and critique. British Journal of Occupational Therapy. 2003;66(4), 159-167. doi:10.1177/030802260306600405
- 62. McKenna K, Cooke D, Fleming J, Jefferson A, Ogden S. The incidence of visual perceptual impairment in patients with severe traumatic brain injury. Brain Inj. 2006;20(5), 507-518. doi:10.1080/02699050600664368
- 63. Cooke DM, McKenna K, Fleming J, Darnell.R. Criterion validity of the Occupational Therapy Adult Perceptual Screening Test (OT-APST). Scand J Occup Ther. 2006;13(1), 38-48, doi:10.1080/11038120500363006
- 64. Cooke DM, McKenna K, Fleming J, Darnell R. Australlian normative data for the occupational therapy adult perceptual screening test. Aust Occup Ther J. 2006; (53), 325-336. doi:10.1111/j.1440-1630.2006.00597.x
- 65. Friedman PJ, Leong L. The rivermead perceptual assessment battery in acute stroke. Br J Occup Ther. 1992;55(6): 233-237. doi:10.1177/030802269205500608

